Skagit County Public Works Department Ferry Operations Division

# Draft 2022 Ferry Fare Revenue Target Report June 21, 10:00 a.m.



Captain Rachel Rowe Ferry Operations Division Manager

# Draft 2022 Ferry Fare Revenue Target Report

- Revenue target methodology
- 2022 revenue target
- 2021 revenue target & fare box revenue
- Road fund subsidy
- Historical fare box revenue
- Revenue sources
- Trends
- Revenue target variance
- Summary
- Recommendations



## 2022 Revenue Target Methodology

- Resolution R20110382, Attachment "B"
- Evaluation period 2017 through 2021
- 5-year average
- 65% fare recovery requirement
- Capital expenditures are not included



## 2022 Revenue Target

#### 2022 Revenue Target Calculation

2022 Revenue larget Calculation		
	5-Year Average	
O&M expenditures	\$2,598,678	
State Motor Vehicle Fuel Tax (MVFT)	(\$126,045)	
WSDOT deficit reimbursement	(\$221,817)	
Adjusted O&M expenditures	\$2,250,816	
Fare Recovery Requirement	65%	
2022 Ferry Fare Revenue Target	\$1,463,031	



## 2021 Revenue Target

2021 Revenue Target	
Ferry fare revenue target	\$1,300,624
Fare box revenue	\$1,115,037
Shortfall from revenue target	\$(185,587)



# 2021 Road Fund Subsidy

2021 Road Fund Subsidy				
O&M expenditures	\$3,144,332			
WSDOT deficit reimbursement	(\$184,560)			
Motor Vehicle Fuel Tax (MVFT)	(\$133,417)			
Subtotal	\$2,826,355			
Fare box revenue	(\$1,115,037)			
Road fund subsidy	\$1,711,318			

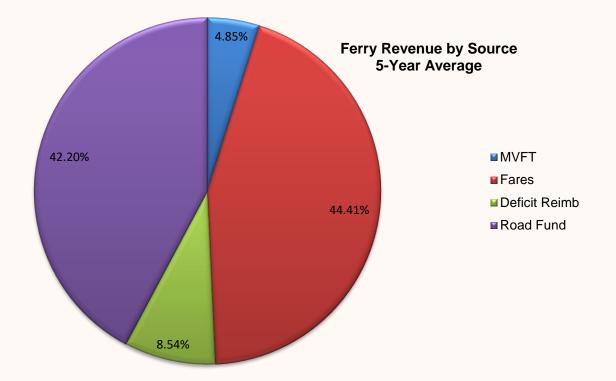


# **Historical Fare Box Revenue**

Fare Box Revenue 2017 - 2021			
2017	\$1,160,205		
2018	\$1,232,411		
2019	\$1,172,411		
2020	\$1,090,088		
2021	\$1,115,037		
2022 Budgeted	\$1,380,000		

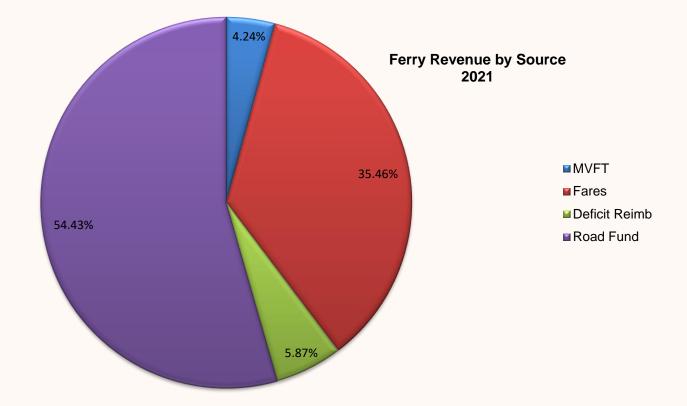


### **Revenue Sources – 5-year average**



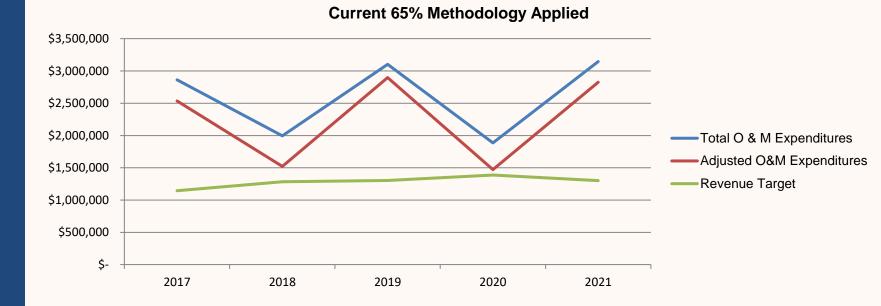


### Revenue Sources – 2021



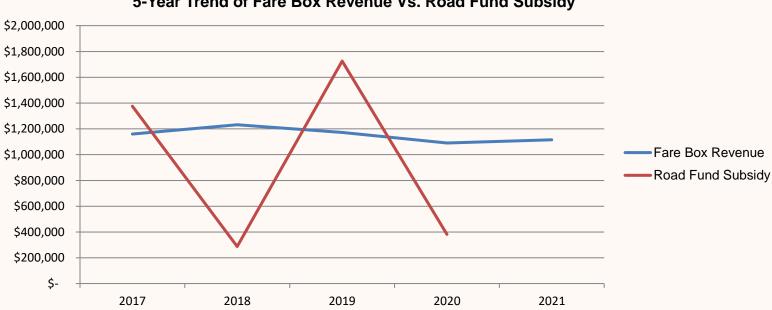


## Trends – 65% Methodology Applied





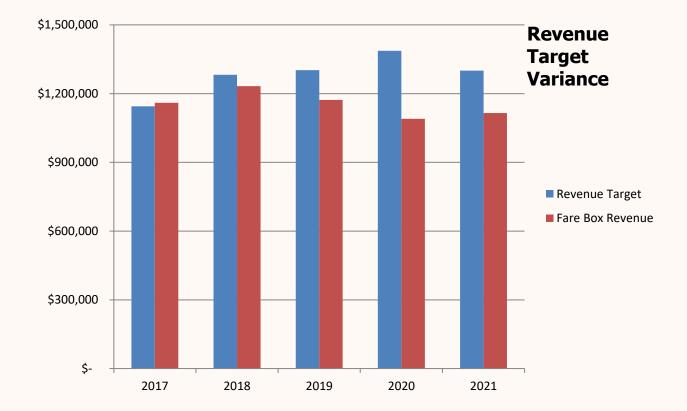
#### **Trends – Fare Box Revenue Vs. Road Fund Subsidy**



5-Year Trend of Fare Box Revenue Vs. Road Fund Subsidy



### Revenue Target Variance – 2017 - 2021





#### Summary

- 2021 O&M expenditures
  - \$3,144,332 (under budget by 5%)
- 2021 revenue target shortfall
  - o **\$185,587**
- O&M expenditures (5-year average)
  - o **\$2,250,816**
- Road fund subsidy (5-year average)
  - o **\$1,096,739**
- Haul-outs increase costs by roughly \$1,000,000/year



#### Recommendations

- Since 2018, fare box revenue has not met the target
  - Fare methodology is problematic
- 2022 fare box revenue is not projected not meet target

2022 Fare Revenue Target	\$ 1,463,031
2022 Projected Fare Box Revenue	\$ 1,380,000
Projected difference	\$ (83,031)

- Work with stakeholders to determine next steps
  - Use BERK/KPFF study as guiding document
  - <u>Guemes Island Ferry Operations and Service Study (skagitcounty.net)</u>

